Integration of Particle Modelling in **Powder Processes**

J.P. Morrissey¹, L. Wang², K. Hanley¹, J.D Litster², J.Y. Ooi¹

1. University of Edinburgh

2. University of Sheffield

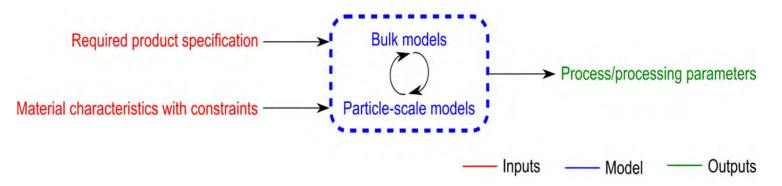


© 2016 Centre for Process Innovation Limited. All Rights Reserved.



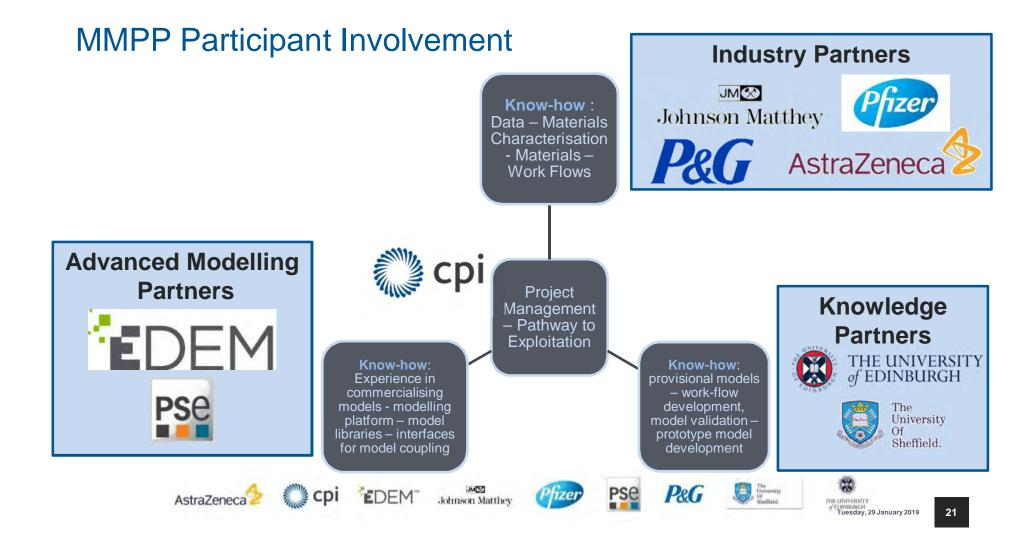
The Challenge

- Modelling and simulation increasingly being used as a means to inform and accelerate the development of robust particulate products and processes
- Great advances have been made on many modelling methods across different length scales
- However few academic 'particle based processing' models translated into industrial practice



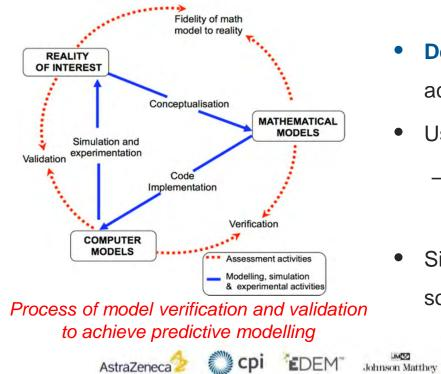
• Need to accelerate industrial adoption to support digital transformation and industrial innovation





Project goal and objectives

Develop a generic framework for translating particle models of industrial relevance into industrial practice



- Decision support tool for commercial exploitation accessible by companies
- Using wet granulation as exemplar case study
 - prototype and production ready granulation models
- Significant input from industrial partners and software houses to inform the work flow





Generic Framework for Model Driven Design





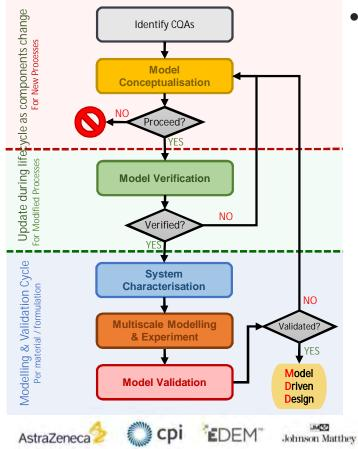








Generic Framework for Model Driven Design (MDD)



- MDD aligns with achieving Quality by Design (QbD) through sound science
 - What are your product's Critical Quality Attributes (CQAs)?
 - What is the optimal particle model for your process?
 - Is it feasible and resourced to proceed?
 - Have you implemented the model correctly? _
 - Have the CMAs & CPPs been captured?
 - Determine the CQAs from simulations & experiments

The University Of Sheffield.

Have you implemented the correct model? _

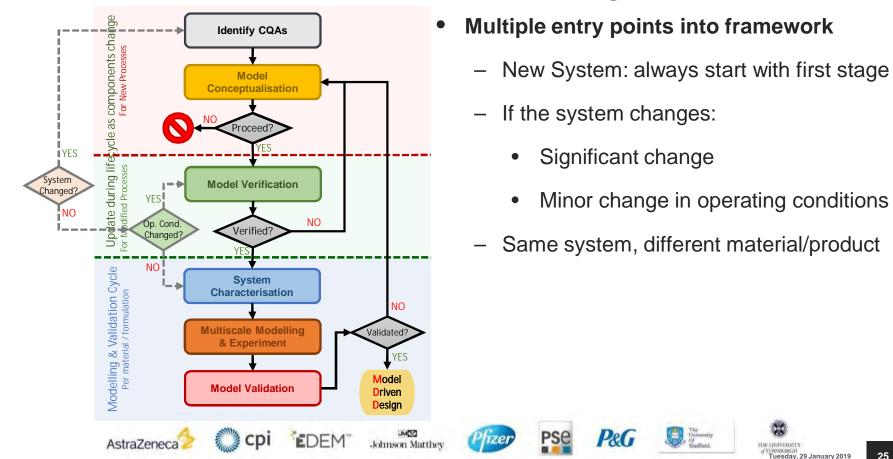
PSe

izer

P&G

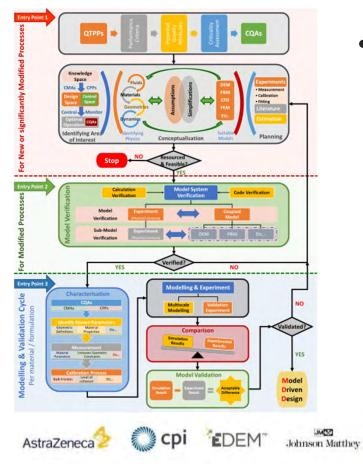


THE UNIVERSITY



Generic Framework for Model Driven Design

Generic Framework for Model Driven Design




- The generic framework can be considered as two distinct stages:
 - An initial model definition and verification stage that only needs to take place when MDD is applied to an operation for the first time or be updated as system components change
 - The modelling and validation stage
 which would be carried out on a perproduct basis.





GEA ConsiGma 1 Twin Screw Granulator (TSG)





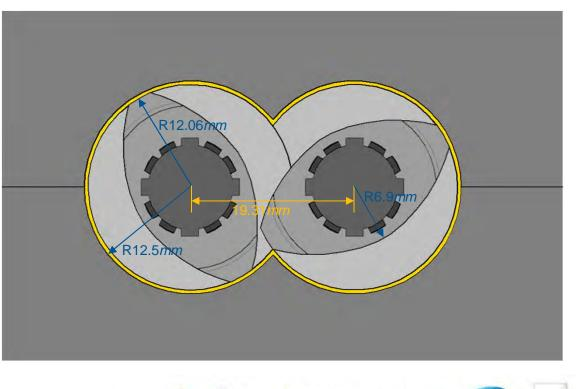


P&G



Tuesday, 29 January 2019

GEA ConsiGma 1 TSG



- Screw Diameter: 25mm
- Barrel-Screw Clearance: 0.44mm
- Screw-Screw Clearance: 0.175mm
- Screw Lead: 25mm
- Total Screw Length: 497mm



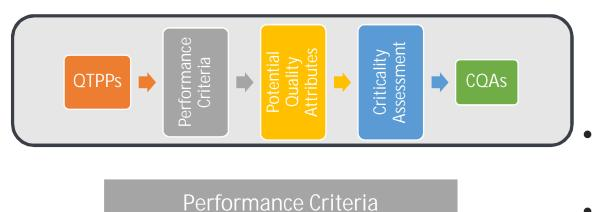








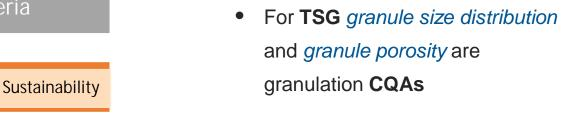
Identifying the CQA's for ConsiGma Twin Screw Granulator



Economy

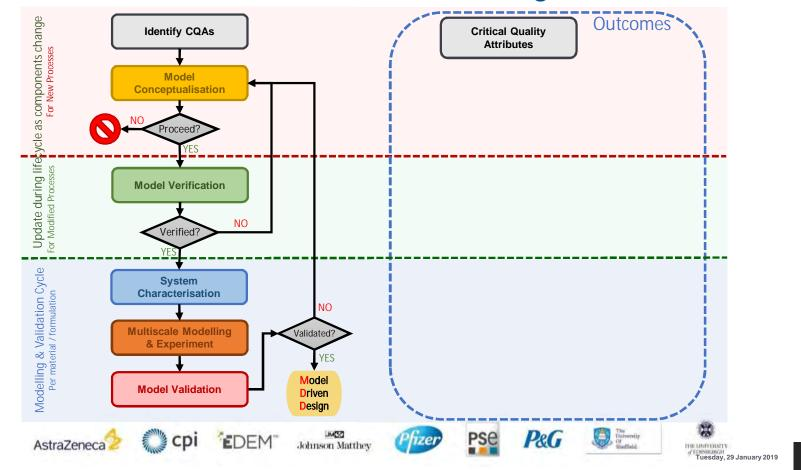
Safety

- The Critical Quality Attributes
 (CQAs) are the quality attributes
 to ensure product quality
 - they *inform* the product and process development
- Influenced by CMAs & CPPs.

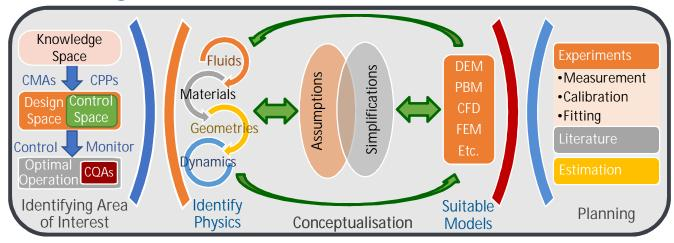




Generic Framework for Model Driven Design



Conceptualising the model



- Requires knowledge and understanding of the system
 - Identifying physics that have little effect is just as important as identifying ones with large effects
- Care is required at this stage to not make any assumptions or simplifications that may be damaging to the final output
- The process may lead to new physics (models) being implemented or developed if existing models are deemed unsatisfactory or lacking
 - What physics do current models capture?



GEA ConsiGma 1 Twin Screw Granulator





Identifying The Area of Interest

- Identify the process to be modelled, the purpose and desired outputs
 - What are the constraints / degrees of freedom of the problem?
 - Allows simplification through specificity

2 cpi

Identifying The Area of Interest

- Process
 - Wet Granulation (TSG)
- Purpose
 - Guide for scale up and formulation design
 - Improve experimental design
 - Enhance process understanding
- Outputs
 - Granule size distribution and other attributes as a function of process parameters and formulation properties
- Constraints
 - Narrow operating window of L/S ratios
 - Limited variation in Feed-rate
 - Geometry Interaction











Identify the Physics of the Problem

- What are the key physics?
- How can physics be captured in models?
 - Particle based methods
 - Fluid Interactions....etc....



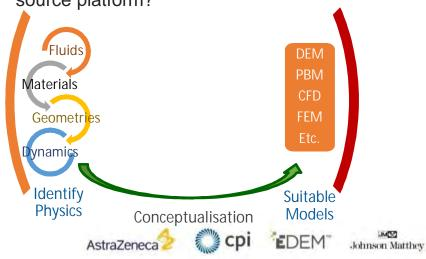
Key Physics

- Liquid Addition affects cohesion
- Geometric Definition Particles passing through tight gaps?
- Screw dynamics (RPM) RTD, Agglomeration rate
- Fill level / feed rate Affect particle dynamics
- Screw configuration
 - Different screw elements behave very differently (compartmental approach needed)
 - Affects RTD, Rate Processes, Agglomerate size
- Nucleation and breakage are key processes
- Kernel selection for compartments:
 - Any number of nucleation, layering, breakage consolidation kernels
 - Dependent on screw configuration



Identify Suitable Models

- Are they fit for purpose?
- Does the model **need modification**?
- Are they available in a commercial or opensource platform?



Exploring Existing Models

• FEM, CFD, DEM, LBM, SPH, PBM,??

Suggested Approach

- Particle Scale Model (DEM):
 - Can capture particle level physics and complex machine dynamics
 - DEM simulations can provide RT as a function of process parameters for input to PBM model
 - Cohesion can be included
- Process Level Model (PBM):
 - gFormulate TSG model incorporates correct rate processes and allows compartmental approach
 - Breakage kernel not fit for purpose
 - Mean residence time is an input parameter
 - PBM provides temporal scale-up

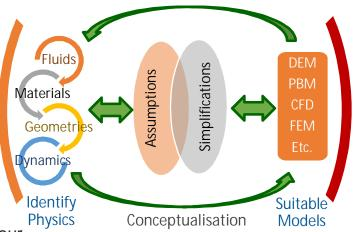




Assumptions & Simplifications

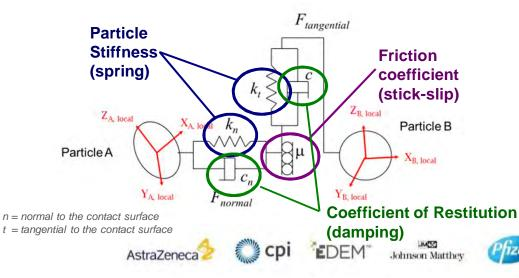
- Particle shape not important simplify using sphere
- Not fully wet system
 - No need for CFD coupling
 - Cohesive contact model to capture agglomeration behaviour
- Computation Efficiency
 - Conveying zones of limited interest and importance (reduced size DEM model)
 - Periodic?
- Similar elements can be grouped together in PBM compartments?
- Temporal scale-up provided by PBM
 - DEM provides key input parameters





DEM - capturing particle level physics

- Discrete Element Method (DEM) models the motion and • interaction of all individual particles in a system
 - Solves equations of motion with appropriate particle contact _ model
 - Can account for breakage, cohesion, liquid effects, etc _
- Explicit time-stepping algorithm (Cundall & Strack, 1979)



Developments:

- From 2D discs to 3D spherical particles
- From spheres to non-spherical: _
 - Ellipsoids
 - Multi-spheres •
 - Polyhedra
 - Super-quadrics
- From elastic to elasto-plastic, cohesionless to cohesive, bonded, sintered, wetted, etc...
 - To capture complex particle phenomena •
- From simple particle problems to complex multiscale, multiphysics problems (CFD, FEM,



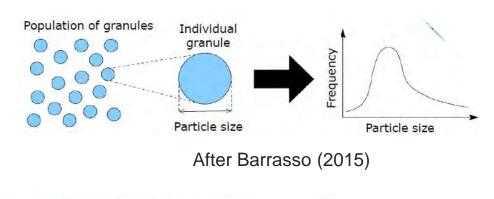


THE LINIVERSITY

PBM – Scaling up to industrial time and length-scales

- **Population Balance Model** (*PBM*) can track particle attributes in each size class based on sub-process rate expressions
 - Typically empirical or semi-empirical
 - Failure to account for process and material properties
- Spatial information is not inherent:
 - Compartmental approached needed
 - Inhomogeneous liquid distribution
- Many parameters need to be estimated

from the experimental data





PBM model for granulation

A 3-D dimensional population balance model to simulate the evolution of granule attributes over time is given:

$$\frac{\partial}{\partial t}n(s,l,g,t) + \frac{\partial}{\partial s}\left[n(s,l,g,t)\frac{ds}{dt}\right] + \frac{\partial}{\partial l}\left[n(s,l,g,t)\frac{dl}{dt}\right] + \frac{\partial}{\partial g}\left[n(s,l,g,t)\frac{dg}{dt}\right] \\ = B_{nuc}(s,l,g,t) + B_{break}(s,l,g,t) - D_{break}(s,l,g,t) + \dot{F_{in}} - \dot{F_{out}}$$

- n(s, l, g, t): population density (a function of particle volume)
- $-\frac{\partial}{\partial s}, \frac{\partial}{\partial l}, \frac{\partial}{\partial g}$: state change due to layering, liquid addition and consolidation
- $B_{nuc}(s, l, g, t)$: birth rate due to drop nucleation
- $B_{break}(s, l, g, t)$ and $D_{break}(s, l, g, t)$: birth and death due to breakage
- $\vec{F_{in}}$ and $\vec{F_{out}}$: Inlet and outlet flow rates in the unit



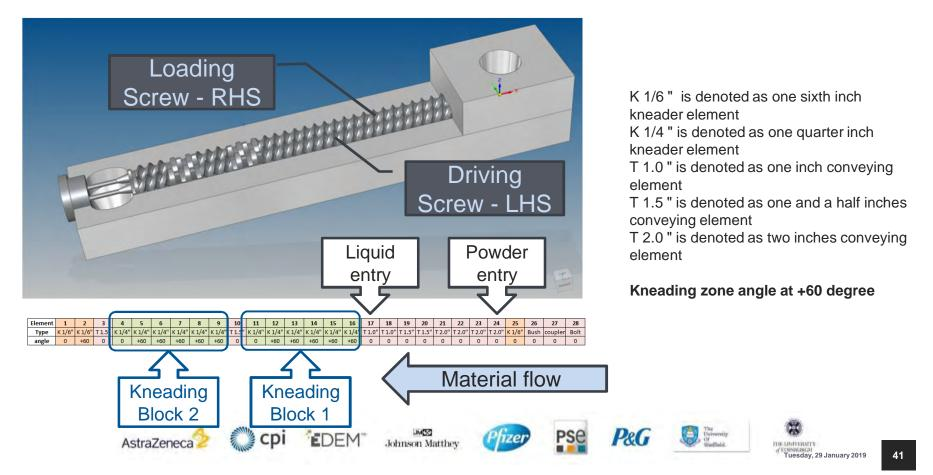
Coupled Contributions

• PBM Simulations:

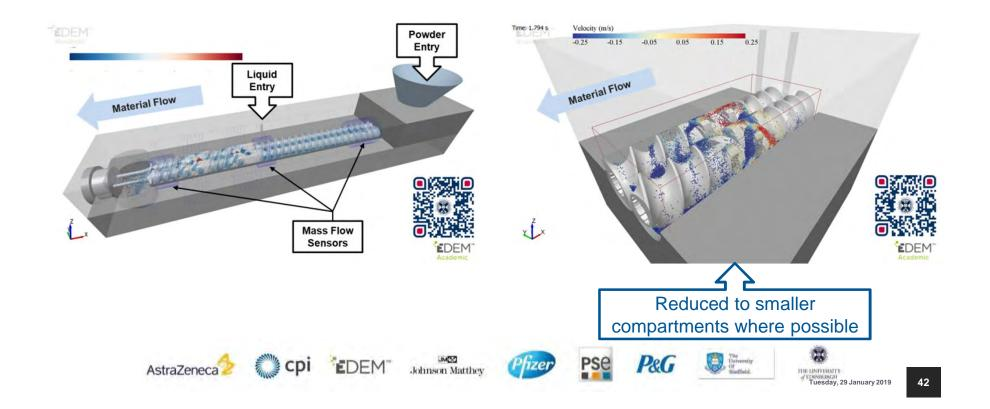
- Groups particles into different classes based on their properties and tracks the size and number of particles over time
- Computationally inexpensive
- DEM Simulations:
 - Provide particle scale data such as collisions data, impact energy or residence time to inform the PBM
 - Considers the effect of the equipment geometry and its dynamics on the system



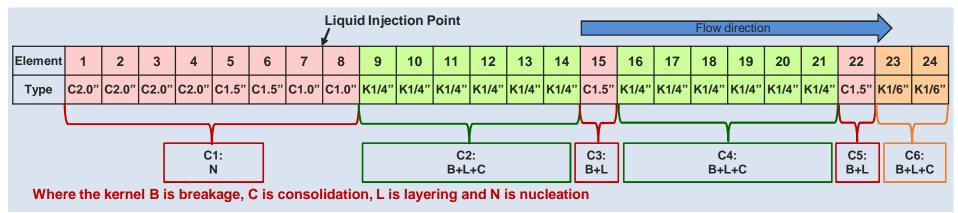
GEA ConsiGma 1 TSG Model Representation



Conceptualisation of TSG in DEM Model



Conceptualisation of TSG in PBM Model - Compartmentalisation



A compartmental approach used to evaluate material transport along the granulator and the outlet flow rate is given by:

$$\dot{F_{out}} = \frac{F}{\tau}$$

 F_{out} is the outlet flow rate of the unit; F is mass in the unit; τ : is residence time in the unit

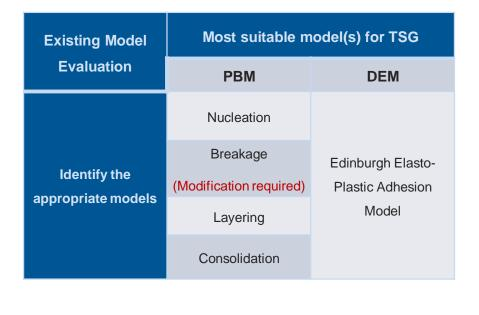
It is assumed that material only flows in one direction and the inlet flow rates are equal to the outlet flow rates of the previous compartments

- The residence time τ would be estimated from DEM (Barrasso and Ramachandran, 2016)
- Appropriate kernels are chosen for each compartment based on assumed phenomena in each compartment



Multiscale DEM-PBM Model for TSG

DEM results informing PBM model via coupling

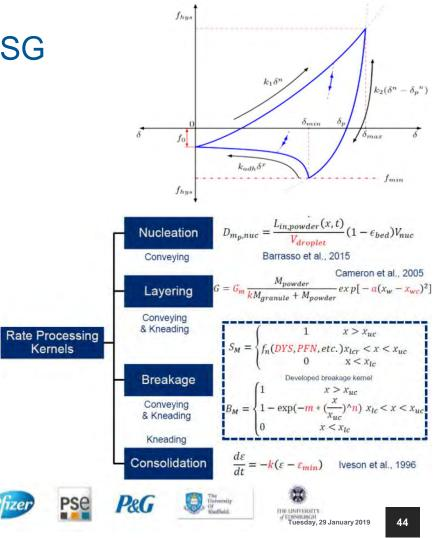


CDI

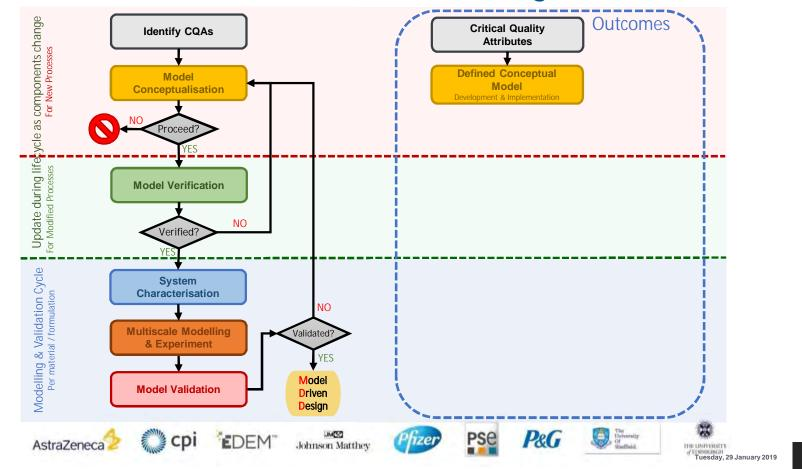
AstraZeneca

EDEM"

Johnson Matthey



Generic Framework for Model Driven Design



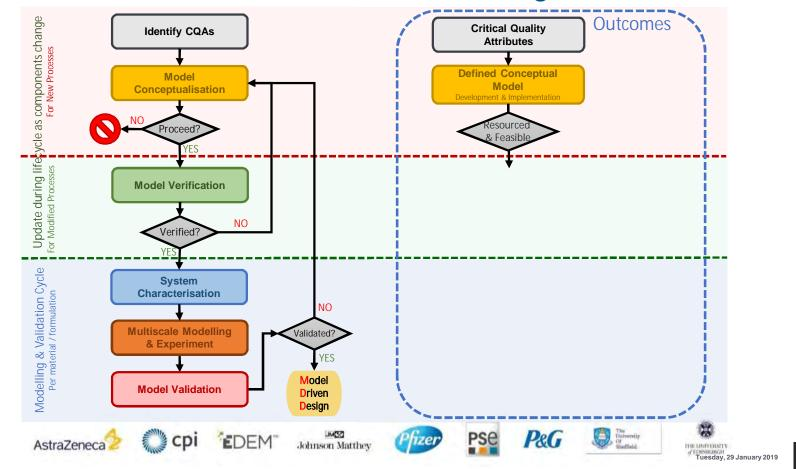
Decision Point

Is it worthwhile proceeding?

- Do I own the software platform or is it worth buying?
- What is the cost (time and money) of making the necessary changes to the model?
- Is sufficient expertise available (in the company, by consultancy, ...)?



Generic Framework for Model Driven Design



Model Verification

AstraZeneca

Verification	Calculation Verification		Model System Verification	
	Model Verification	Experiment (Physical/Literature)	\leftrightarrow	Coupled Model
Model	Sub-Model Verification	Experiment (Physical/Literature)	DEM	PBM Etc

- Considering three levels of verification:
 - Code verification
 - Coding error free implementation
 - Calculation verification

The University Of Sheffield.

- Model fidelity numerical error
- Model system verification
 - Bottom-up approach starting with the sub-models
 - Identify component of the multiscale model that may not be performing well
 - Provide early check on the appropriateness of the model

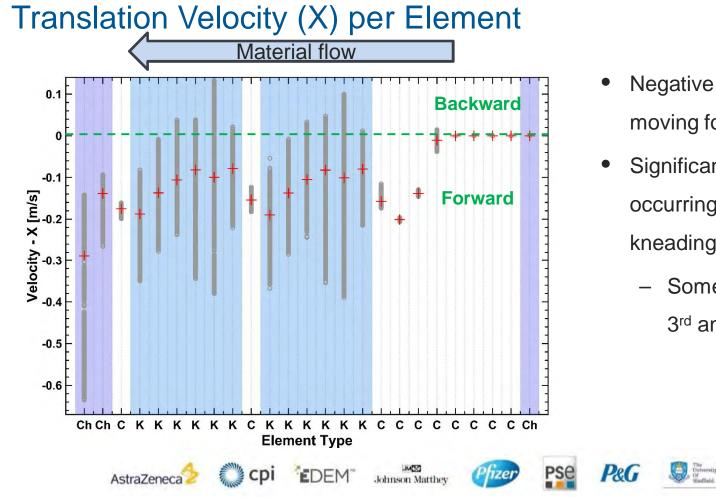








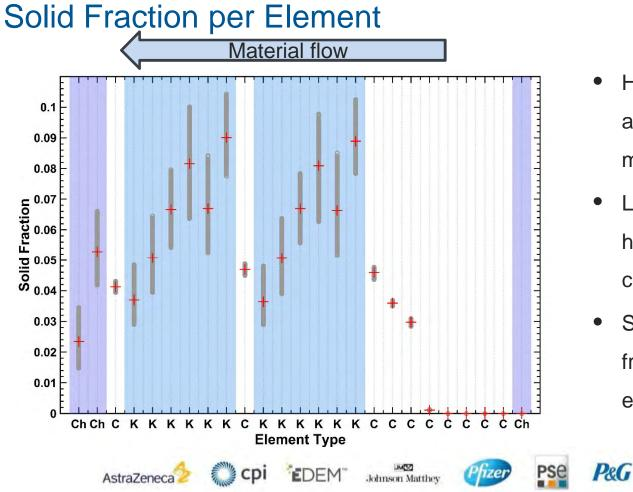




- Negative demotes material moving forward
- Significant reverse flow occurring on second kneading element
 - Some reverse flow 1st,
 3rd and 4th elements

THE LINIVERSITY

Tuesday, 29 January 2019



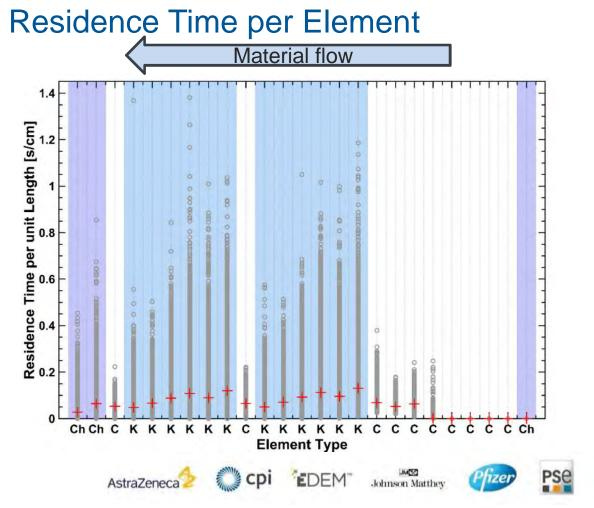
- Highest solid fraction found at kneading elements where material is '*held up*'
- Latter kneading elements have similar solid fraction to conveying element
- Significantly lower solid fraction on 2nd kneading element

THE LINIVERSITY

Tuesday, 29 January 2019

University Of Sheffield





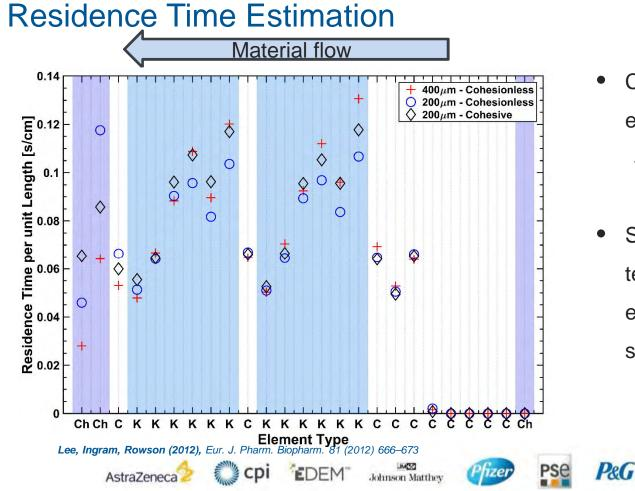
- Slightly higher for kneading elements
- Possibly something interesting happening at transition from conveying to kneading elements
 - Residence time on first kneading element significantly higher
 - Gradual reduction
- Much larger variation in time spent at kneading elements

THE UNIVERSITY

Tuesday, 29 January 2019

University Of Sheffield

P&G

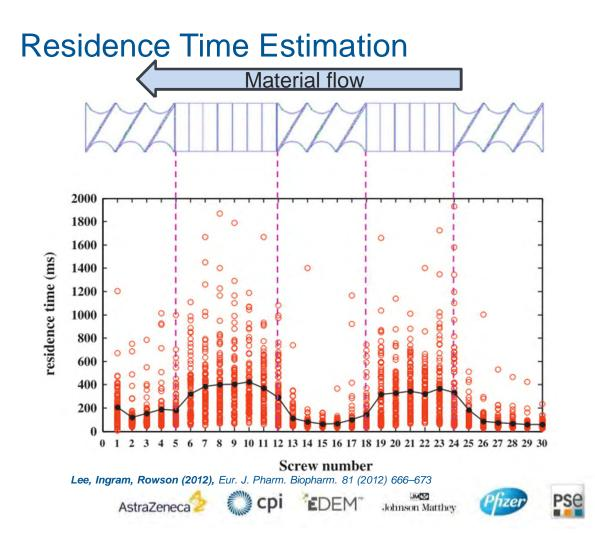


- Comparable with PEPT
 experimental data
 - Different screw dimensions and configuration
- Similar trends observed in terms of residence time by element type and observed scatter in measurement

THE UNIVERSITY

Tuesday, 29 January 2019

University Of Sheffield



- Comparable with PEPT experimental data
 - Different screw dimensions and configuration
- Similar trends observed in terms of residence time by element type and observed scatter in measurement

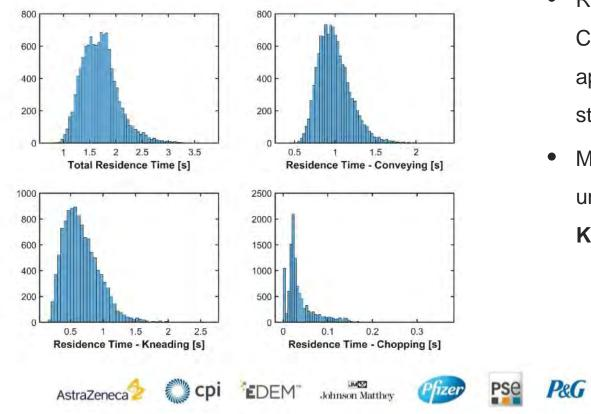
The University Of Sheffield.

P&G



Tuesday, 29 January 2019

Residence Time Distribution




- Residence Time for ConsiGma 25 at 600 RPM is approximately 1.9s at steady-state
- Mean Residence Time per unit length is higher (≈2x) on
 Kneading elements

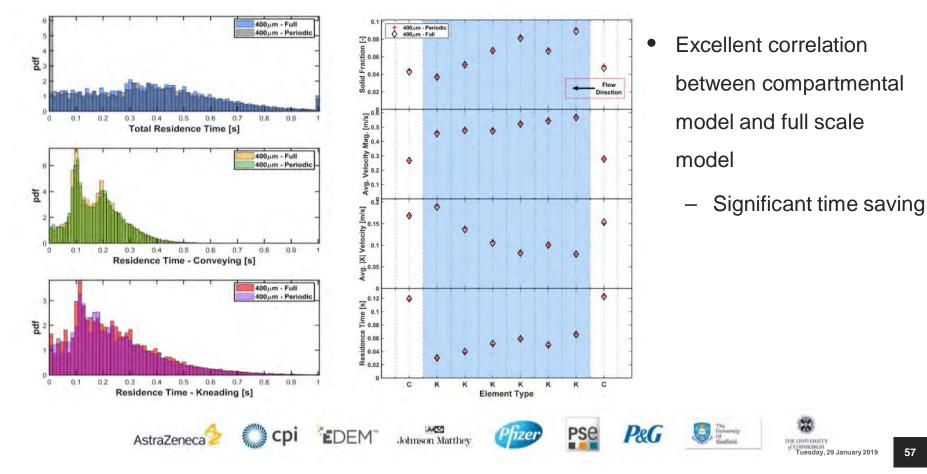
The Daiversity Of Sheffield.



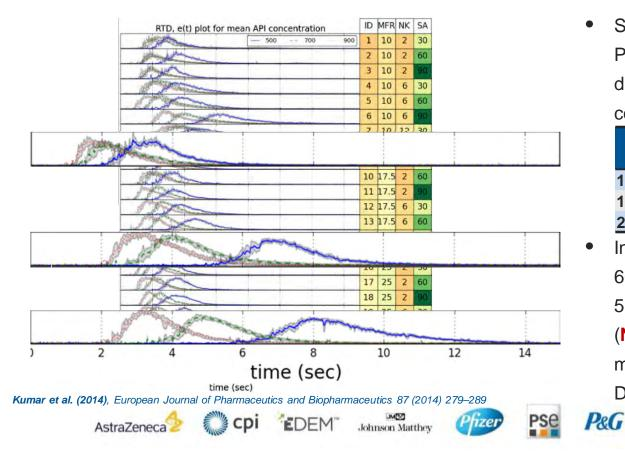
Full & Periodic Simulation Comparison







Experimental Studies on ConsiGma 25



Study at various feed rates on lacksquarePharmatose[®] 200M (mean diameter \approx 50µm) and kneading configurations on ConsiGma 25

MFR		RPM	
	500	700	900
10	5.5	3.5	3
17.5	6.75	4	3
25	8	4.75	3.25

Interpolating for 14.4 kg/h and 600 RPM gives approximately 5.01s for *full* screw length (N.B. injection point to measurement point - longer than DEM model) The University Of Shedfield.



Exploitation of New Knowledge: Screw Configuration Comparison



Concluding remarks

- This project has successfully created a framework for conceptualising, characterisation and modelling of large scale industrial processes
- In this exemplar case study, DEM provides the particle science to inform the *physics* of the • problem
- **PBM** provides the upscaling methodology to industrial scale
- The proposed Framework provides a platform for
 - developing best practice in model driven design/optimisation —
 - progressively replacing empiricisms in our particle based models —











PTF7: 7th UK-China-International Particle Technology Forum

- 7th UK–China International Particle Technology Forum and annual UK Particle Technology Forum will be held jointly in Edinburgh on 28–31 July 2019
 Information available at www.ptf7.eng.ed.ac.uk
- This UK-China forum began in 2007 (*Leeds/UK*), and has alternated between China and the UK since then:
 - Guiyang (2009), Birmingham (2011), Shanghai (2013), Leeds (2015) and Yangzhou (2017)
 - International included in title since 2013



THE UNIVERSITY of EDINBURGH

Edinburgh



PTF7: Call for Papers

Conference themes to include:

- Particle design, characterisation and measurement
- Particulate processes and manufacturing
- Multiscale and multiphase modelling and simulation
- Geotechnical and environmental applications and processes
- Particle technology in energy engineering applications
- Emerging technologies and novel engineering applications

IChemE Young Researcher Award

Best Poster Award

A 2 page Extended Abstract should be submitted before January 31st, 2019.

Extended abstracts should be submitted for either a poster or an oral presentation.

March 1st, 2019 -

Notification of abstract acceptance

May 1st, 2019 - End of early bird discounted registration



THE UNIVERSITY of EDINBURGH

DEM-PBM Multiscale Model

One-way Coupling

- Suitable in certain applications (Rate processes dominated by geometry setup / Particle size independent)
- When domain can't be simplified to smaller representative compartmental models
- •Computationally Inexpensive

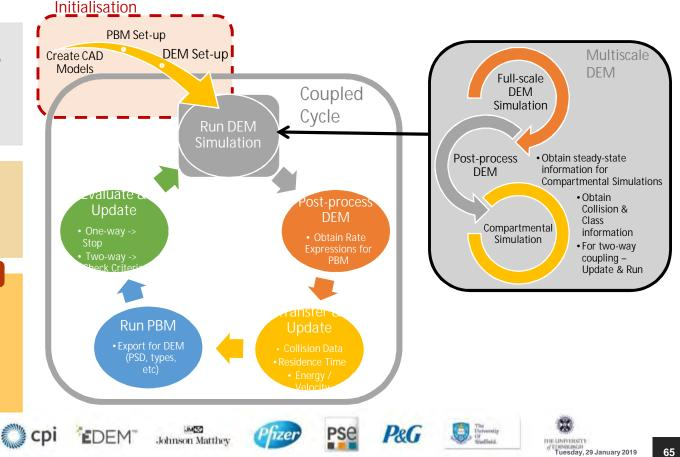
Two-way Coupling

- Large computational cost due to repeated cycles
- Representative compartmental models utilized when possible
- Dynamic or long duration systems

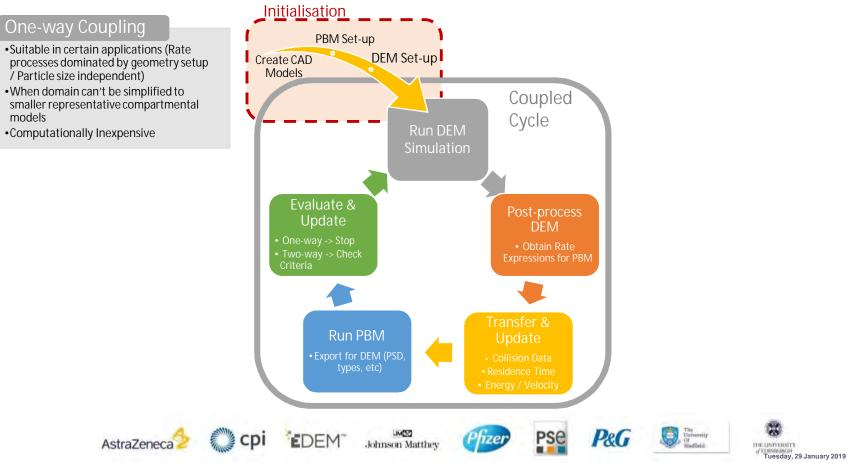
Two-way Coupling (Offline)

- •Look-up database of previous results
- PBM interpolates parameters from database instead of calling DEM simulations
- DEM Simulations can be run ahead of time in isolation
- Results can be stored in normal one/two-way coupling to build database

AstraZeneca



DEM-PBM Multiscale Model



66

